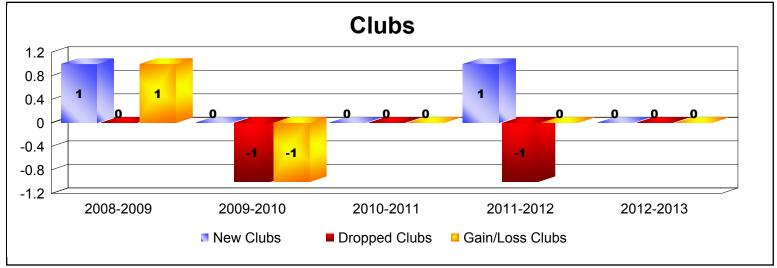
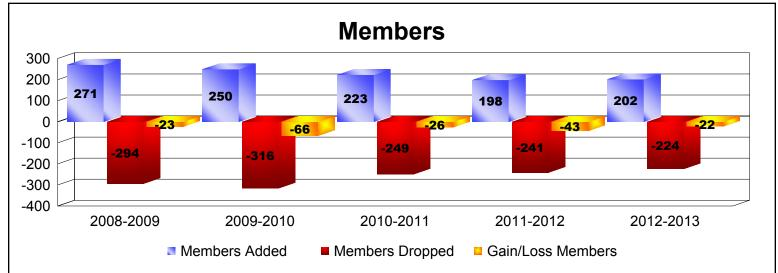
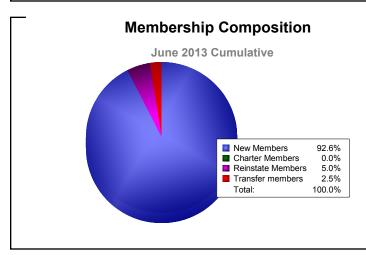
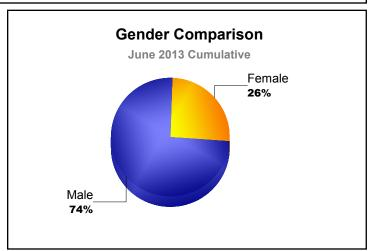
District 5M 8 As of June 2013 Cumulative

Year	New Clubs	Dropped Clubs	Gain/ Loss Clubs	New Members	Charter Members	Reinstate Members	Transfer Members	Total Member Added	Total Members Dropped	Gain/ Loss Members
2008-2009	1	0	1	216	32	14	9	271	-294	-23
2009-2010	0	-1	-1	228	4	11	7	250	-316	-66
2010-2011	0	0	0	203	0	13	7	223	-249	-26
2011-2012	1	-1	0	154	31	8	5	198	-241	-43
2012-2013	0	0	0	187	0	10	5	202	-224	-22
Average	0	0	0	198	13	11	7	229	-265	-36









MBR0065 Page 1 of 1 9/12/2013 11:21:16AM